

Title	Rendaku in place names across Japanese dialects
Sub Title	
Author	竹村, 亜紀子(Takemura, Akiko) Hwang, Hyun Kyung Pellard, Thomas Vance, Timothy J.
Publisher	慶應義塾大学言語文化研究所
Publication year	2019
Jtitle	慶應義塾大学言語文化研究所紀要 (Reports of the Keio Institute of Cultural and Linguistic Studies). No.50 (2019. 3) ,p.79- 89
JaLC DOI	10.14991/005.00000050-0079
Abstract	The rendaku morphophonological alternation between voiceless and voiced obstruents in compounds is largely irregular, but it is observed in all Japanese dialects. However, dialectal differences in frequency of rendaku have received little attention hitherto. As a first step toward elucidating dialectal differences in the occurrence of rendaku, we examined the rendaku rate of six morphemes in place names from all Japan. The results of our exploratory study indicate that there is no clear geographical pattern in the differences in rendaku frequency, and that it varies between morphemes.
Notes	論文
Genre	Departmental Bulletin Paper
URL	https://koara.lib.keio.ac.jp/xoonips/modules/xoonips/detail.php?koara_id=AN00069467-00000050-0079

慶應義塾大学学術情報リポジトリ(KOARA)に掲載されているコンテンツの著作権は、それぞれの著作者、学会または出版社/発行者に帰属し、その権利は著作権法によって保護されています。引用にあたっては、著作権法を遵守してご利用ください。

The copyrights of content available on the KeiO Associated Repository of Academic resources (KOARA) belong to the respective authors, academic societies, or publishers/issuers, and these rights are protected by the Japanese Copyright Act. When quoting the content, please follow the Japanese copyright act.

Rendaku in place names across Japanese dialects

Akiko Takemura¹

Hyun Kyung Hwang²

Thomas Pellard³

Timothy J. Vance⁴

Abstract

The rendaku morphophonological alternation between voiceless and voiced obstruents in compounds is largely irregular, but it is observed in all Japanese dialects. However, dialectal differences in frequency of rendaku have received little attention hitherto. As a first step toward elucidating dialectal differences in the occurrence of rendaku, we examined the rendaku rate of six morphemes in place names from all Japan. The results of our exploratory study indicate that there is no clear geographical pattern in the differences in rendaku frequency, and that it varies between morphemes.

1. Introduction

Rendaku (‘sequential voicing’) is a morphophonological alternation observed in Japanese compounds, where the initial voiceless obstruent of a word becomes voiced

1 INALCO

2 Laboratory for Language Development, Riken Center for Brain Science

3 CRLAO, CNRS-EHESS-INALCO

4 Komatsu University

when in second position in a compound (1)¹.

- (1) a. *umi* + *kame* → *umigame*
‘sea’ ‘turtle’ ‘sea turtle’
b. *neko* + *se* → *nekoze*
‘cat’ ‘back’ ‘stoop’
c. *ami* + *to* → *amido*
‘net’ ‘door’ ‘screen door, window screen’

Rendaku is largely unpredictable, though several factors are known to influence the application of rendaku (Vance et al. 2017): (a) phonotactics (whether or not the second morpheme already contains a voiced obstruent, Lyman 1894), (b) length of morphemes (Rosen 2003), (c) part of speech (Okumura 1955; Vance 2005), (d) structure (coordinate vs subordinate structure, Okumura 1955; right-branch structure, Otsu 1980), (e) lexical stratum (Martin 1952 ; Takayama 2005).

Rendaku is observed in all Japanese dialects, but since it is irregular, we can make the hypothesis that it might differ between dialects. For example, the realization of rendaku is not the same in the Tōhoku dialects as in Tokyo Japanese (Miyashita et al 2016). So far, little research has been conducted about dialectal differences in frequency of rendaku². Surveying and quantifying the frequency of rendaku in dialects throughout all Japan would be a daunting task. Instead, as a first step toward an account of rendaku dialectal variation, we propose to measure the frequency of rendaku in place names and to examine whether it varies between prefectures.

2. Material

The material used in this research is the list of 123,750 Japanese postal codes provided

1 The fricative /h/ alternates with /b/ in rendaku because it comes historically from an earlier *p.

2 See however Irwin & Vance (2015).

by the Japan Post Holdings, as of September 2014. The list is freely available online (<https://www.post.japanpost.jp/zipcode/download.html>). Each entry consists of a postal code, the corresponding place name in Chinese characters together with its reading in *kana*, and the prefecture of the location. Place names from 46 prefectures were included, but we discarded those from Okinawa prefecture and the Amami islands of Kagoshima since these are traditionally Ryukyuan-speaking areas with peculiar place names.

We selected the six morphemes listed in Table 1 and extracted all place names containing any of these in non-initial position. These morphemes are commonly used in place names across Japan, and none already contains a voiced obstruent, which would prevent the application of *rendaku*. None of them is known to be immune to *rendaku*, and all undergo *rendaku* in at least some compounds.

Table 1: Morphemes investigated

Form	Chinese character(s)	Meaning
<i>hara~bara</i>	原	‘plain’
<i>kawa~gawa</i>	川, 河	‘river’
<i>ki~gi</i>	木, 樹	‘tree’
<i>saki~zaki</i>	崎, 埼, 岬, 先	‘cape’
<i>sawa~zawa</i>	沢, 澤	‘marsh, mountain stream’
<i>tani~dani</i>	谷	‘valley’

3. Analysis

The extraction of all place names containing any of the six morphemes in non-initial position as well as the detection of the presence or absence of *rendaku* were done automatically with regular expressions. The data were then checked manually for errors. Duplicates and problematic cases were filtered out. We excluded data containing a genitive marker, e.g. *ga* in *X ga sawa* (～ヶ沢) or *no* in *X no sawa* (～ノ沢), since it prevents *rendaku* from applying.

For each morpheme, the *rendaku* rate for each prefecture was calculated as the percentage of voiced occurrences in all place names containing the morpheme under

study. A two-tailed binominal test of statistical significance with probability .5 was then applied in each case. When the result was non-significant at the .05 level, we concluded that the observed rendaku rate potentially reflects random variation and is not significantly higher or lower than 50%. In such cases, we thus considered the rendaku rate to be 50%.

The rendaku rate for each region was then plotted on a map of Japan with a gradient color. A lighter color indicates a higher rate of rendaku, and a darker color a lower one. White color indicates the absence of data, i.e. no place name containing the morpheme under study was found in the prefecture.

4. Results

An overview of our results can be found in Tables 2 and 3, and in Figures 1 to 7. A detailed summary of the results and high resolution color maps are available at <https://doi.org/10.5281/zenodo.1653325>.

Table 2: Number of observations and mean rendaku rate by morpheme

morpheme	n	%
<i>hara ~ bara</i>	1682	49.1
<i>kawa ~ gawa</i>	1827	50.7
<i>ki ~ gi</i>	930	51.3
<i>saki ~ zaki</i>	869	50.4
<i>sawa ~ zawa</i>	1495	50.0
<i>tani ~ dani</i>	931	51.9
Total	7734	50.4

Table 3: Total number of observations and mean rendaku rate by prefecture

prefecture	n	%	prefecture	n	%	prefecture	n	%
Aichi	159	50.0	Iwate	180	50.0	Okayama	216	50.0
Akita	236	40.7	Kagawa	27	50.0	Osaka	103	50.0
Aomori	248	50.0	Kagoshima	66	50.0	Saga	56	50.0
Chiba	260	50.0	Kanagawa	130	38.5	Saitama	222	38.3
Ehime	149	50.0	Kochi	191	50.0	Shiga	110	50.0

Fukui	142	50.0	Kumamoto	121	50.0	Shimane	115	50.0
Fukuoka	176	50.0	Kyoto	173	50.0	Shizuoka	209	50.0
Fukushima	378	50.0	Mie	111	50.0	Tochigi	125	50.0
Gifu	142	50.0	Miyagi	323	41.8	Tokushima	110	50.0
Gunma	115	60.9	Miyazaki	31	50.0	Tokyo	119	50.0
Hiroshima	157	50.0	Nagano	135	50.0	Tottori	174	60.9
Hokkaidō	211	28.9	Nagasaki	28	50.0	Toyama	241	40.2
Hyogo	336	44.3	Nara	126	50.0	Wakayama	224	50.0
Ibaraki	232	50.0	Niigata	484	50.0	Yamagata	240	64.6
Ishikawa	79	50.0	Ōita	108	50.0	Yamaguchi	87	50.0
						Yamanashi	129	50.0
						Total	7734	49.1

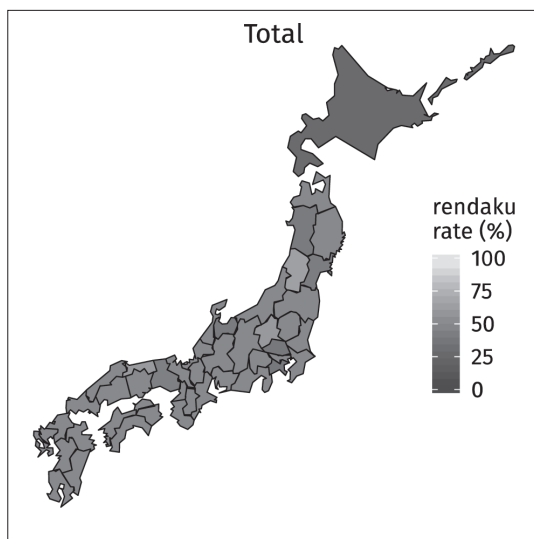


Figure 1: Map of overall rendaku rate for all morphemes considered

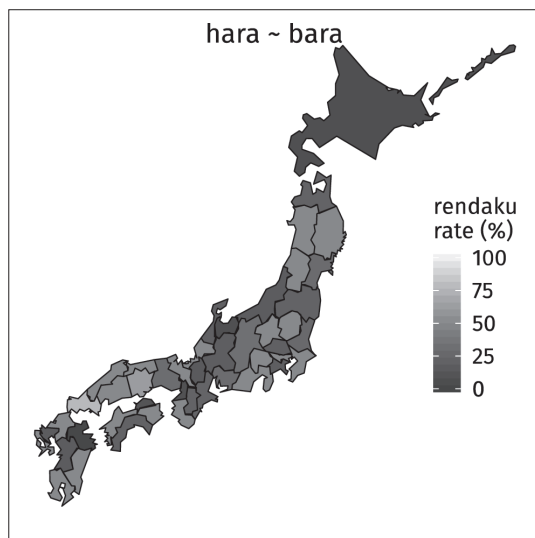


Figure 2: Map of rendaku rate for *hara ~ bara* (原) ‘plain’

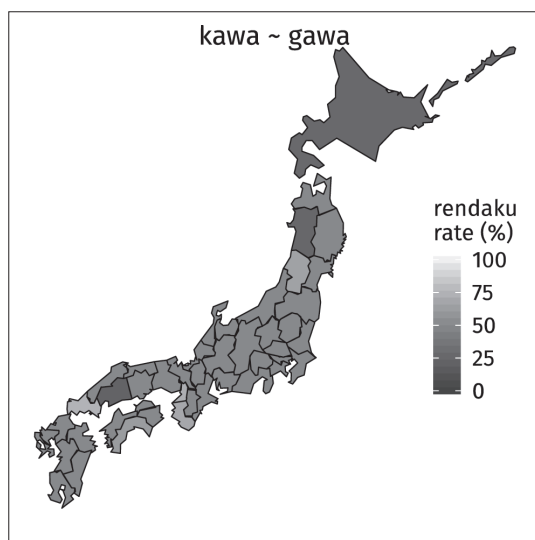


Figure 3: Map of rendaku rate for *kawa ~ gawa* (川, 河) ‘river’

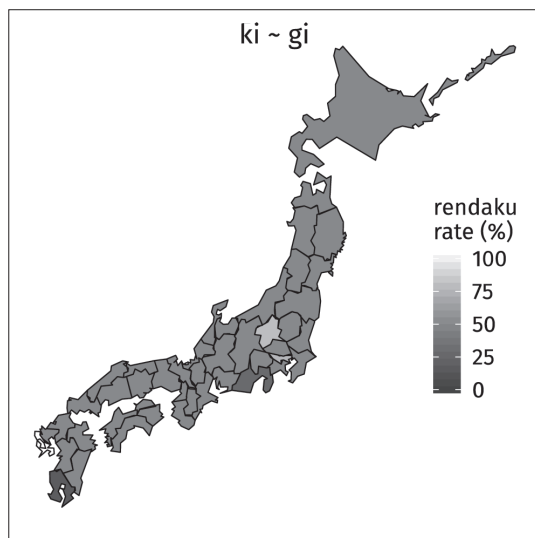


Figure 4: Map of rendaku rate for *ki ~ gi* (木, 樹) ‘tree’

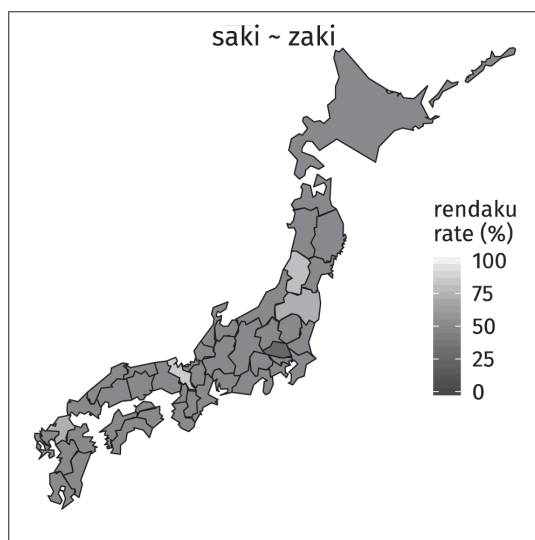


Figure 5: Map of rendaku rate for *saki ~ zaki* (崎, 埼, 寄, 先) ‘cape’

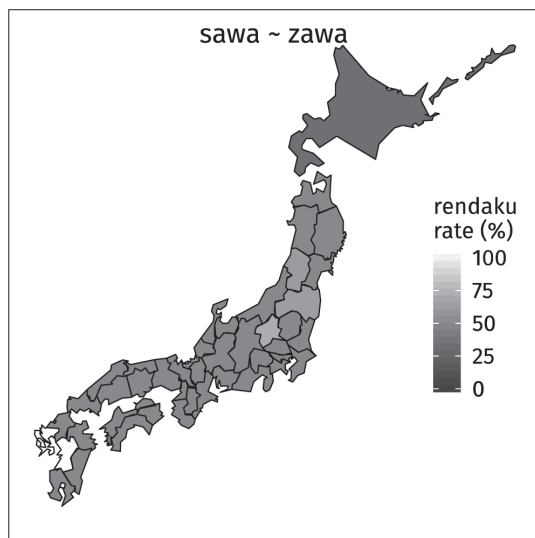


Figure 6: Map of rendaku rate for *sawa ~ zawa* (沢, 澤) ‘marsh, mountain stream’

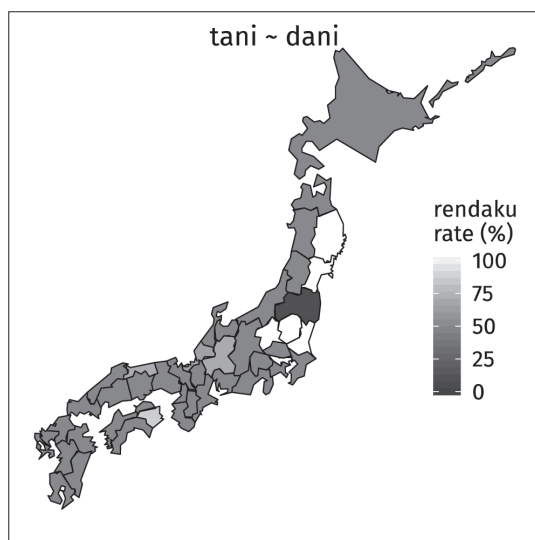


Figure 7: Map of rendaku rate for *tani ~ dani* (谷) ‘valley’

The two extremes of overall rendaku rate are Hokkaidō (28.9%) and Yamagata (64.6%) prefectures, but the overall rendaku rate for most prefectures is around 50% (mean: 49.11%).

The pattern observed for *tani~dani* ‘valley’ (Figure 7) is peculiar: the morpheme itself is absent from most prefectures along the Pacific Coast of Eastern Japan, but in Fukushima prefecture only, its rendaku rate is particularly low (8.3%). The rendaku rate for *hara~bara* ‘plain’ differs from that of other items, with many prefectures exhibiting a lower rate than for other morphemes (Figure 2).

5. Discussion

No clear pattern emerges from our results. Most prefectures have a rendaku rate around 50% for most morphemes, with sometimes a few outliers in either direction forming a patchy distribution, but which varies between morphemes.

No geographically coherent pattern is observed: the prefectures with the lowest overall rendaku rates (Hokkaidō, Saitama, Kanagawa) do not belong to the same region, and neither do the prefectures with the highest overall rendaku rate (Gunma, Tottori, Yamagata). For instance, though they both belong to the Tōhoku region and though their dialects are relatively close, Yamagata prefecture (64.6%) and Akita prefecture (40.7%) exhibit an opposite trend. The same is true for Gunma (60.9%) and Saitama prefectures (38.3%).

6. Conclusions

Our exploratory study finds no support for a geographical pattern in the variation of rendaku frequency in place names. Though based on six morphemes only, we observed that the rendaku rate can greatly vary in some morphemes, i.e. *hara~bara* ‘plain’ here.

Interestingly, Hokkaidō exhibits the lowest rendaku rate in place names in all Japan. Further research is needed in order to explain this fact, but we can already suggest two points worth taking into consideration. First, Japanese speakers settled on

Hokkaidō only recently, and the settlers were from different regions of Japan. Second, Hokkaidō was originally an Ainu-speaking area, and many place names have an Ainu origin.

Future research will also need to take into account the various constraints affecting rendaku, such as Rosen's Rule (condition on morpheme length) and the strong version of Lyman's Law (no rendaku if the first member of a compound contains a voiced obstruent). Restricting the data to those place names attested in all Japan might be an alternative method. Also, there might be discrepancies between the official name of a location and its actual vernacular pronunciation, which might distort the results. In any case, careful consideration is required in cross-dialectal research.

Acknowledgements

We would like to thank to Takuichirō Ōnishi for his idea of using place names on the webpage of Japan Post Holdings.

References

- Irwin, Mark & Vance, Timothy J. 2015. Rendaku across Japanese Dialects. *Phonological Studies* 18. 19-26.
- Lyman, Benjamin Smith. 1894. The change from surd to sonant in Japanese compounds. In Oriental Club of Philadelphia (ed.), *Oriental studies: A collection of the papers read before the Oriental Club of Philadelphia 1888–1894*, 160–176. Boston: Ginn & Company. <http://books.google.com/books?id=mgUxAAAAMAAJ>.
- Martin, Samuel E. 1952. *Morphophonemics of Standard Colloquial Japanese* (Language Dissertation 27). Baltimore: Linguistic Society of America. <https://doi.org/10.2307/522176>.
- Miyashita, Mizuki & Irwin, Mark & Wilson, Ian & Vance, Timothy J. 2016. Rendaku in Tōhoku Japanese: The Kahoku-chō survey. In Vance, Timothy J. & Irwin, Mark (eds.), *Sequential voicing in Japanese: Papers from the NINJAL Rendaku Project*, 173–194. Amsterdam: John Benjamins. <https://doi.org/10.1075/slcs.176.10miy>.
- Okumura, Mitsuo. 1955. Rendaku. In Kokugo Gakkai (ed.), *Kokugogaku jiten*, 961–962. Tokyo: Tōkyōdō.
- Otsu, Yukio. 1980. Some aspects of rendaku in Japanese and related problems. In Otsu, Yukio & Farmer, Ann (eds.), *Theoretical issues in Japanese linguistics* (MIT Working Papers in Linguistics 2), 207–227. Cambridge: Dept. of Linguistics and Philosophy, Massachusetts Institute of Technology.

- Rosen, Eric. 2003. Systematic irregularity in Japanese *rendaku*: How the grammar mediates patterned lexical exceptions. *The Canadian Journal of Linguistics / La revue canadienne de linguistique* 48(1). 1–37. <https://doi.org/10.1353/cjl.2004.0010>.
- Takayama, Tomoaki. 2005. A survey of rendaku in loanwords. In van de Weijer, Jeroen & Nanjo, Kensuke & Nishihara, Tetsuo (eds.), *Voicing in Japanese*. Berlin: Mouton de Gruyter. <https://doi.org/10.1515/9783110197686.1.177>.
- Vance, Timothy J. 2005. Rendaku in inflected words. In van de Weijer, Jeroen & Nanjo, Kensuke & Nishihara, Tetsuo (eds.), *Voicing in Japanese*, 89–104. Berlin: Mouton de Gruyter. <https://doi.org/10.1515/9783110197686.1.89>.
- Vance, Timothy J. & Kaneko, Emiko & Watanabe, Seiji. 2017. Josetsu. In Vance, Timothy J. & Kaneko, Emiko & Watanabe, Seiji (eds.), *Rendaku no kenkyū: Kokuritsu Kokugo Kenkyūjo purojekuto ronbun senshū*, 1–23. Tokyo: Kaitakusha.